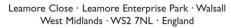
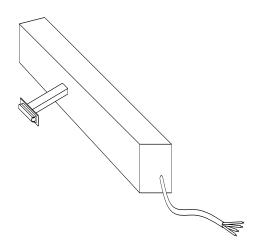
Data Sheet 24v Chain Motor





Telephone: +44 (0)1922 711185 · Fax: +44 (0)1922 497943 Email: sales@surespancovers.com www.surespancovers.com www.jakdor.co.uk



Voltage: 24v D.C. @ 1.5 Amps (see wiring diagram for further info)

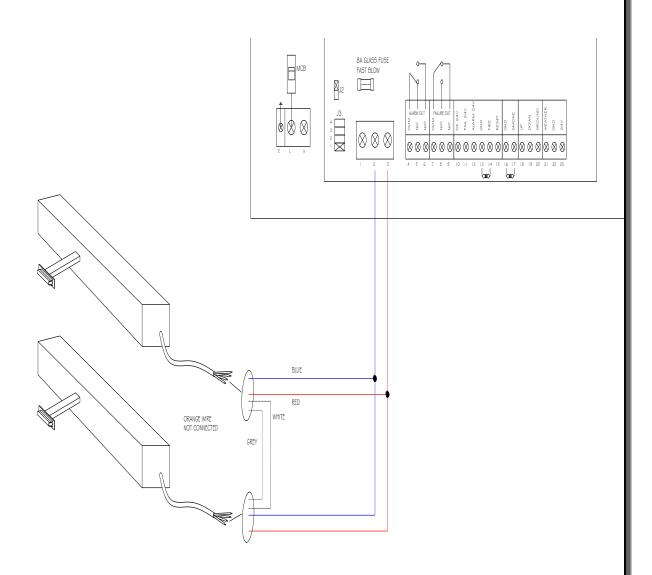
Loading: 500 Newtons Push / Pull

Stroke Length: upto 350mm (programmable at factory only)

Testing: Tested to 11,000 cycles

And compliant with EN12101-2 (chain drive only not hatch)

Upto 4 chain drives can be connected for synchronous operation but control panel may differ depending on amount of power



Connection of 2 chain motors to 5A control panel

Both blue wires to terminal 2 Both red wires to terminal 3

Connect both white wires together for communication Connect both grey wires together for communication

Orange wires not connected

In the control panel move jumper J3 to 2 (2 chain motor connection)